

# Policy-Making, Trust and the Demand for Public Services: Evidence from a Mass Sterilization Campaign

BSE Working Paper 1352

June 2022 (Revised May 2024)

Gianmarco León-Ciliotta, Dijana Zejcirovic, Fernando Fernandez

bse.eu/research

Policy-Making, Trust and the Demand for Public Services:

Evidence from a Mass Sterilization Campaign

Gianmarco León-Ciliotta(r)

Dijana Zejcirovic(r)

Fernando Fernandez\*

May 21, 2024

Abstract

We study a large-scale family planning intervention in which more than 260,000 Peruvian women were sterilized. Many of these medical procedures are alleged to have been performed without patient consent. The subsequent disclosure of alleged illegal sterilizations caused reductions in the usage of contraceptive methods, prenatal and birth delivery services, and -more generally- the demand for medical services in affected areas. As a result, child health worsened. The results persist for at least 17 years after the information disclosure and are driven by disappointed supporters of the implementing government. Learning about the government's malpractices undermined trust in institutions.

JEL Codes: O10, I14, I18, N36

Keywords: Trust, public policy, reproductive health

<sup>\*</sup> León-Ciliotta: Universitat Pompeu Fabra, BSE & IPEG. Zejcirovic: University of Vienna. Fernandez: University of Bern. E-mail contacts: gianmarco.leon@upf.edu; dijana.zejcirovic@univie.ac.at; fernando.fernandez@unibe.ch. We thank the editor, Brian Knight, and three thoughtful referees for their constructive suggestions. Cevat Aksoy, S. Anukriti, Marianna Battaglia, Sirus Dehdari, Claudio Ferraz, Marisa Glave, Mariella Gonzáles, Catherine Guirkinger, Bruno Jiménez, Luis Martínez, Eduardo Montero, Vladimir León, Hugo Ñopo, Sandra Rozo, Andreas Stegman, Maria Cecilia Villegas and participants at numerous seminars and conferences provided insightful comments. Diego Aguilar provided outstanding research assistance. We thank the staff at REVIESFO, who gave us access to data and answered our questions. León-Ciliotta acknowledges financial support from the Spanish Ministry of Economy and Competitiveness, through the Severo Ochoa Programme for Centres of Excellence in R&D (Barcelona School of Economics CEX2019-000915-S), funded by grants MCIN/AEI/10.13039/501100011033, RYC2017-23172, and PID2020-120118GB-I00. Authors are listed in a random order (AEA random author order archive code RWctr6eoCECk).

State legitimacy and trust in government institutions are at the core of the effective delivery of public services in democratic societies. To ensure the success of public policies, it is crucial to have high state capacity to provide public goods and services, as well as a corresponding demand for these services. Trust in the government and its institutions is a key ingredient needed to generate such demand. Failure in the implementation of policies – either due to poor execution or malpractices in the processes – undermines citizen trust, and this effect may be more pronounced among those who constitute the main building block of its legitimacy, the government's supporters. While a large body of literature studies different ways in which governments can strengthen state capacity (e.g., Besley and Persson (2011); Khemani (2019)), much less is known about how government actions affect trust and the demand for public services.

In this paper, we study a large-scale family planning campaign in which human rights violations were alleged to have taken place, and its short- and long-term consequences on child and maternal health service utilization, child health, and trust in institutions. Between 1996 and 2000, the Peruvian government launched an anti-poverty strategy, which featured family planning as one of its central components. During the implementation of this policy, 260,850 women were sterilized (Congreso de la República del Perú, 2002). Following the fall of the authoritarian government that implemented this policy, reports surfaced recounting how a large number of women were forced or pressured into undergoing the procedure. Many of them suffered from procedure-related health complications, including extreme cases that resulted in death. Thousands of women lost their ability to have children through procedures conducted without their consent and were often unaware that the procedure was irreversible (Defensoría del Pueblo, 1999).

Comparing affected and unaffected municipalities, before and after the disclosure of these alleged human rights violations, we show that revealing the abuses of the sterilization campaign led to long-lasting reductions in the usage of contraceptive methods, prenatal and birth delivery services, and worse child health outcomes, and – more generally – lower demand for health services in public facilities. The effects can be observed up to 17 years after the administration responsible for this policy left office. The results show that the effects are

<sup>&</sup>lt;sup>1</sup>The case of the United States and its COVID-19 vaccination campaign makes for a good illustration of this point. On the one hand, substantial state capacity ensured funds were readily available for research and development of new vaccines, and once developed, rapid and effective distribution of the medicines. On the other hand, for a relatively long period, vaccination rates were significantly lower than in other developed nations. The low demand for this public good was argued to have been explained by low levels of trust in specific institutions among certain groups of citizens. See Saad (2022) and Pasquini and Saks (2022) for recent surveys on the role of political preferences and mistrust towards government actors in explaining differences in COVID-19 vaccination rates in the US.

entirely driven by municipalities where the baseline support for the government was strong. Additional evidence shows that the mechanism underlying these effects is one in which voters who supported the government, upon learning about the abuses committed during the implementation of the policies, became disappointed, thus eroding their trust in institutions in charge of public goods provision in affected municipalities.

Demand for public health care remains low in many developing countries despite the growing availability of public health services and effective treatments of common diseases (Dupas and Miguel, 2017). Mistrust towards health care providers and skepticism about treatments can be important drivers of this low demand (Alsan and Wanamaker, 2018; Lowes and Montero, 2021; Martinez-Bravo and Stegmann, 2022). To study how government policies can bolster or undermine trust in institutions responsible for delivering health services, and its effects on the demand for such services, we investigate a historical event in Perú in which widespread and systematic medical malpractices occurred and a large number of women were sterilized (allegedly) without providing their consent. These sterilizations were conducted under a democratically elected government that took an authoritarian turn. The national policy imposed very ambitious monthly targets on the number of sterilizations, while also waiving the right of practitioners to object to carrying out certain treatments and procedures. These targets put significant pressure on physicians and senior staff, since high-level officials had to report the progress of the campaign directly to the President.

During the first years of the campaign, several NGOs and the Ombudsman's Office received complaints about the way the sterilization program was being conducted, claiming that in many parts of the country health service providers were not following the protocols for obtaining consent to perform the sterilization procedures. For example, there were reports that women were lied to, not informed about the irreversible nature of the procedure, or threatened with having public benefits withheld if they did not agree to the surgery.

The government of president Alberto Fujimori – which conducted the family planning campaign – has been shown to have had tight control of the press and other public institutions, including the Congress and the judiciary (Mcmillan and Zoido, 2004). Journalistic and legal investigations of alleged human rights violations occurring during the campaign were not brought to light, suppressed, or quickly dismissed. Public discussion of these atrocities did not take place to any significant degree until the Fujimori regime fell and a new democratically elected government took power. The new government started formal investigations into these cases, which began to be widely reported in the press. We take advantage of the change in the information environment to estimate the causal effects of the disclosure of the alleged

violations on the usage of public health services and child health outcomes. We implement a difference-in-difference strategy, which compares outcomes in municipalities with different intensities of alleged human rights violations, before and after the change in the information environment.

A key challenge in the estimation of the effects of the public disclosure of the abuses committed during the campaign is measuring its incidence. We collect new data from a registry created in 2015 by the Ministry of Justice (MINJUS) to track the number of alleged victims of forced sterilizations. Inclusion in the registry is voluntary. Women who registered gained priority access to legal counseling, psychological support, and medical assistance covered by the government, but no monetary compensation was offered. Overall, 6,794 cases were listed in the registry at the time we obtained the data. Each case was validated by the MINJUS by means of a medical examination and by cross-checking the information against the medical records maintained by the regional office of the Ministry of Health (MINSA, for its acronym in Spanish), which documented that the person went through a sterilization procedure during the period when the program was active.

Given the number of women who signed up in the registry, it is very likely that it represents a lower bound of the true number of women sterilized without consent during the family planning campaign in each municipality. To validate whether the variation in this registry captures the relative intensity of the alleged illegal sterilizations across municipalities, we compare its time and cross-sectional variation with that of sterilizations in public health facilities reported in the Peruvian Demographic and Health Survey (DHS). Presumably, the alleged forced sterilizations are a subset of those recorded in the DHS, which should also include consented sterilizations conducted during the campaign. Not only do we document that the correlation between these two datasets is high, both in the time-series and the cross-section, but also that the individual characteristics of women who report having been sterilized during that period match quite well those in the registry. We also provide suggestive evidence that there is no systematic undercounting of cases in specific locations. This provides confidence that the registry is a fairly accurate representation of the actual relative incidence of the sterilizations performed during the implementation of the family planning program.

Our main findings are as follows. First, we show that, after the disclosure, women in municipalities with a higher number of reported cases of forced sterilizations are less likely to use contraceptives, to use prenatal health services, and seek professional care during birth. In these locations, after the information disclosure about these cases, a 10% increase in the number of reported cases leads to a 0.9% lower usage of contraceptives and a 4.4% lower

delivery and prenatal care services.

Second, we show that children in treatment areas, after 2001, are more likely to be sick and show higher levels of malnutrition. A 10% increase in the number of reported cases of illegal sterilizations caused child health to deteriorate by 4.9%. We also find that, in these areas, after the disclosure of the way sterilizations were conducted, women were less likely to seek professional health care in public health facilities when their children were sick. While some people compensated by visiting private health facilities more often, the net effect on health service usage is negative.<sup>2</sup>

We validate our identification assumption by showing that there are no differential trends in any of our main outcome variables in the period preceding the disclosure of the abuses committed during the campaign. Further, in an event study framework, we also show that the results on contraceptive usage, prenatal and delivery health service usage, and child health persist until our last period of available data, in 2017. Our main results are robust to using an alternative dataset to measure the incidence of the campaign and to using an instrumental variable strategy that mitigates potential measurement errors in the main independent variable.

Our main results could also be explained by differential trends in healthcare usage and child health in municipalities targeted by the program. Our baseline specification includes municipality and time fixed effects, as well as province-specific time trends. We also show that the core results are robust to the inclusion of interactions between baseline municipality characteristics and flexible time trends, and the results are unchanged if we use the number of reports as a proportion of the population instead of the raw levels. Additionally, consistent with our hypothesis that the results are driven by women who became aware of the campaign, we show that the main effects are not only present among women who were old enough to have been directly affected by the policy, but rather the effect is equally strong for women who were too young to have been sterilized as part of the policy. This implies that some information was transmitted to women who were not directly affected. We also show that our results cannot be explained by changes in the supply of public or private health services in the affected municipalities after the information disclosure.

<sup>&</sup>lt;sup>2</sup>Previous studies have examined the *direct* effects of this campaign on health outcomes. Byker and Gutierrez (2021) find that children of sterilized women show improvements in educational attainment and health outcomes. Battaglia and Pallarés (2020) document reduced infant mortality in provinces where the campaign took place earlier, but the reductions are only present among non-indigenous mothers. Unlike these studies, we focus on the effects of *the disclosure* of allegedly illegal governmental actions on the behavior of women living in affected areas *after* the campaign had ended. Additionally, our study exploits new data on the relative incidence of campaign exposure across municipalities.

What mechanisms underlie the reduction in demand for public health services among women in municipalities with higher incidences of alleged forced sterilizations? Previous literature has argued that declines in the demand for health services in the aftermath of medical malpractice events may stem from social learning induced by individual or political identification with the victims (Alsan and Wanamaker, 2018; Martinez-Bravo and Stegmann, 2022). We argue, instead, that these effects are explained by political supporters of the regime who, after learning about the human rights violations during the policy implementation, lose trust in institutions in charge of health service provision and are hence less likely to seek out medical care from the public sector. Consistent with this hypothesis, we show that our main effects are entirely accounted for by women in municipalities where voter support for Fujimori's party was high at baseline. Further, the political disappointment is also reflected in voter support for Fujimori's party, which drops significantly after 2001 in locations more affected by the sterilization campaign. We also find no indication that the drop in demand was linked to social learning by individual or political identification. The main effects are not driven by women who share characteristics with those directly affected by the policy, namely, those from rural areas, Quechua speakers, or the less educated.

Finally, we document that mistrust in those institutions charged with implementing the sterilization campaign and those who failed to take action against responsible parties (i.e., the government, the public administration, and the judiciary) significantly increases after the information disclosure, while mistrust in other institutions and generalized trust remain unchanged.

This paper contributes to the literature studying state capacity, the legitimacy of policy making, and trust in government (Besley and Persson, 2011; Khemani, 2019). A small group of studies shows that effective policy making can lead to increases in trust in the government and its legitimacy (Acemoglu et al., 2020; Fair et al., 2017). Another strand of literature (e.g., Gonzalez-Torres and Esposito (2022)) shows that trust in the government is an important mediator for the effectiveness of public policies. The effects of failures in policy making on trust is, however, not necessarily symmetric, since policy making is not unidimensional. As was the case of the Fujimori regime, governments can have a good track record in certain dimensions of public goods provision, while deceiving citizens in other areas. Voters must thus evaluate the improvements in government services against government failures or abuses committed. We contribute to this literature by showing that failures in policy making can undermine trust, not only because of not achieving relevant policy goals but also due to the specific means through which they are implemented. We show that deliberately misleading citizens to achieve a policy objective erodes trust in government institutions, reducing their

legitimacy, and decreasing the demand for public services lastingly. We thus provide evidence that citizens are not necessarily utilitarian – willing to accept authoritarian policies in exchange for public good provision – but rather use a minmax criteria when evaluating the state's role, i.e., they are willing to punish governments for deceiving and abusing parts of the population.

Our work also speaks to the body of literature seeking to identify the determinants of the demand for health in developing countries (for a good review of this literature, see Dupas and Miguel (2017)). Trust in medical personnel, in the treatments themselves, and, more broadly, in the institutions providing medical services has long been hypothesized to be among the leading factors affecting willingness to seek health services; at the same time, empirical evidence supporting this hypothesis has been scarce until relatively recently. Three recent studies identify the causal effects of medical malpractices on trust in medicine and show that these events have important consequences on the demand for health services (Alsan and Wanamaker, 2018; Lowes and Montero, 2021; Martinez-Bravo and Stegmann, 2022). Unlike these studies – which focus on actions taken by a foreign or non-state actor – our setting is one in which a democratically elected government executed a large-scale domestic policy in which abuses were committed. These actions, in turn, undermined trust and the legitimacy of the state itself, and this is particularly the case among the supporters of the government (the source of their legitimacy), thus leading to a long-term decrease in the demand for public services.

Finally, our work contributes to the understanding of the long-lasting impacts of historical events in which forced or mass sterilization campaigns have been conducted by domestic policymakers, which, unfortunately, have been common.<sup>4</sup>

<sup>&</sup>lt;sup>3</sup>In a similar vein, Archibong and Annan (2021) show that the revelation of news on unethical medical trials of a new drug among children in Nigeria led to a decrease in vaccination rates. Conversely, Christensen et al. (2021) show that interventions that increase trust in the health sector personnel in non-crisis times improve their effectiveness in the response to emergencies. Two recent studies focus on the so-called Emergency episode, that took place in India between 1975-77. During this period of wide social unrest, public officials were incentivized to meet specific targets of sterilizations that were defined at the state level. Pelras and Renk (2023) and Sur (2023) compare states with excess sterilizations (actual levels were above the target) with states without such excess, finding that higher exposure is linked to lower vaccination rates, which is partly explained by a decrease in birth deliveries in hospitals.

<sup>&</sup>lt;sup>4</sup>For example, forced sterilization policies have been carried out by the Chinese government, which targeted Uighurs and Tibetan women, by the Uzbek government under President Islam Karimov, Roma women were targeted in former Czechoslovakia, in Canada and USA women from indigenous communities were victims (Pegoraro, 2015). Additionally, in four Latin American countries (El Salvador, Honduras, Mexico and Nicaragua), women living with HIV were targeted (Kendall and Albert, 2015), while in Australia, adolescents with disabilities were victimized (Elliot, 2017), in Finland mentally ill women were targeted in the 1940s (Seeman, 2007) (see Zampas and Lamackova (2011) for other cases in Europe). In 1998, the International Criminal Court recognized systematic forced sterilizations as a crime against humanity (Rome Statute of the

### I. Background and Study Setting

#### A. Political Regime and the Family Planning Campaign

In 1990, amid a severe economic situation and deep political and security crises, Alberto Fujimori was elected as president of Perú. His government quickly took an authoritarian turn with the dissolution of Congress in 1992, later exerting control over large parts of the judiciary, the newly elected Congress, the National Board of Elections, and the media (Mcmillan and Zoido, 2004). Levitsky and Way (2002) argue that Perú under Fujimori is best described as a regime of competitive authoritarianism, where elections are the means to obtain political power, but incumbents attack democratic rules to an extent that the minimum standards for democracy are not met.

Throughout his term in office, Fujimori's domestic program was centered around poverty reduction. He argued that one of the main ways to achieve this goal was by diminishing fertility rates, and as such, in 1992, he declared the start of the "Decade of Family Planning". INEI (1992) documents that at that time, sixty percent of Peruvian women with stable partners used traditional contraception methods (i.e., "natural" family planning methods or withdrawal), while access to modern contraceptives was not only low but also unequal across socioeconomic groups, translating into stark differences in fertility rates. For instance, women with a college education had on average 1.9 children, whereas those with no formal education had 7.1 children (Aramburú, 2002). Similarly, women in urban areas had an average of 2.8 children, while women living in rural areas had 6.2 children. Maternal and child mortality rates were extremely high, at 234 deaths per 100,000 live births (INEI, 2002) and 74 deaths per 1,000 live births (United Nations, 2020), respectively, with similar inequalities between education categories and rurality.

After winning his first reelection in 1995, Fujimori launched a family planning program to fight poverty by reducing fertility: the National Program of Reproductive Health and Family Planning (*Programa Nacional de Salud Reproductiva y Planificación Familiar*, Ministerial Resolution N. 071-96-SA/DM, MINSA (1996)). The program was well-funded and became a top priority for the administration (Aramburú, 2002). The prominence of the program became evident when Fujimori proclaimed that "Perú is not only fighting poverty and exclusion but also against the lack of information so citizens can plan their families with absolute freedom" (MINSA, 1996). Similarly, the Prime Minister stated that "the government cannot reduce poverty efficiently if poor families keep having seven children on average" (Diario

International Criminal Court).

Gestión, as quoted in Aramburú (2002)). The program primarily targeted areas where fertility was high, which mostly corresponded to rural areas in the highlands and the Amazon, as well as urban areas with extremely poor populations (see Online Appendix Table A.1 for the correlates of the campaign's incidence). There was no explicit targeting of the campaign to any ethnic or educational group.<sup>5</sup>

Three significant legal reforms were at the core of the implementation strategy of the program. First, public health facilities were authorized to perform male and female sterilizations at no charge as a contraceptive method.<sup>6</sup> Second, the General Health Law removed the possibility of objection to treatment for public health professionals, effectively mandating them to perform any type of prescribed contraceptive intervention. Third, women were provided with other modern contraceptives in public health facilities for free, including birth control pills, intrauterine devices, and condoms.

The sterilization campaign was named Voluntary Surgical Contraception (AQV, for its acronym in Spanish). The AQV campaign established ambitious monthly targets on the number of sterilizations, which put significant pressure on physicians and senior staff. In addition, given the key role of the campaign in the government's policy agenda, compliance with these targets was monitored at the highest levels through direct reports to the President. The tight schedule to meet these targets and the inability of medical professionals to refuse to perform procedures may have led to violations of medical guidelines. Various NGOs and the Ombudsman's Office indicate that the national policy focused almost exclusively on tubal ligations (and to a lesser extent on vasectomies) and that targets were established determining that a particular number of women must use certain contraceptive methods. These reports collected testimonies from several witnesses alleging that women were sterilized without consent, were provided with limited information on the irreversible nature of this procedure, were threat-

<sup>&</sup>lt;sup>5</sup>The legislative text of the policy explicitly states that "the objective of the program is to reduce the total fertility rate to 2.5 children per woman." The Congressional report on the case of forced sterilizations mentions that "sterilizations were disproportionately higher in areas where women were poorer and had lower access to education." While there was no explicit targeting of specific groups of the population, several reports from NGOs and the Ombudsman Office suggest that the policy effectively targeted Quechua-speaking women in rural areas.

<sup>&</sup>lt;sup>6</sup>The use of sterilizations as a contraceptive method follows world trends at the time. By the early 1990s, sterilization was the most common contraceptive method for married women globally. Its prevalence began to grow in the 1980s, after medical developments made the procedure easier, faster, and cheaper. In 1992, the World Health Organization started to promote this method worldwide, reaching 15 percent of all married women in the world.

<sup>&</sup>lt;sup>7</sup>For example, Mariano Costa Bauer, Minister of Health in 1997, had to submit monthly reports to President Fujimori detailing whether the targets had been met and if not, providing explanations for any delay (MINSA, 2020). Over 1997, the monthly target was sterilizing 12,000 women (i.e., 144,000 for the year). Online Appendix Figure A.1 shows one of the reports sent by the Minister in August 1997.

ened with withholding public services, or were not provided sufficient time to think about the procedure's consequences (as established in medical guidelines) (Defensoría del Pueblo, 2002).<sup>8</sup>

The implementation of the AQV campaign in rural areas was done through mobile clinics, which were set up at a central place in each municipality. Around these mobile clinics, health personnel organized "health festivals", which were widely advertised the week prior to the event by frontline workers to people in the surrounding communities. The advertisement of the events was a key part of the campaign, making festivals very salient to everyone in the municipality, including those who did not attend.

#### B. Media Environment and Information Availability

Government officials systematically dismissed complaints about alleged human rights violations associated with the AQV campaign. For example, the Deputy Minister of Health, Alejandro Aguinaga, stated that "The Ministry of Health has clarified endlessly that it is not part of its policy to establish goals in the family planning program" after being questioned about the sterilizations quotas in the family planning program (El Comercio, January 12, 1998). Additionally, these complaints were seldom reported in newspapers or TV, arguably due to the regime's strong influence on the media (Mcmillan and Zoido, 2004; Levitsky and Ziblatt, 2018). Figure 1 shows the total number of news articles in international media outlets that contain the words "forced sterilizations + peru" (blue solid line) and "sterilizations + peru" (red dashed line) in the Factiva database (FACTIVA, 2021). The number of articles for both search terms remained minimal over the period in which Fujimori was in power.

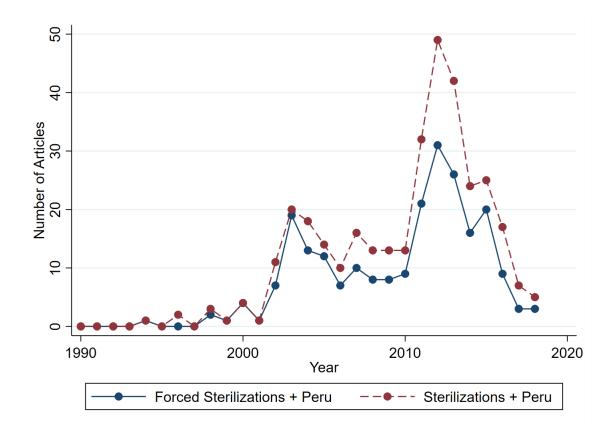
<sup>&</sup>lt;sup>8</sup>From June 1997 to January 1998, the Ombudsman's Office received reports of women who had been sterilized without proper consent and of alleged irregularities in the application of voluntary surgical contraception. These irregularities mainly consisted of a lack of safeguards to free choice. Additionally, some testimonies show a lack of proper follow-up after surgery and an imprecise application of the program's guidelines (Defensoría del Pueblo, 1998; Zauzich, 2000; CLADEM, 1999; Congreso de la República del Perú, 2002). These reports received very poor coverage by the press, as we document in the next section.

<sup>&</sup>lt;sup>9</sup>As shown in Online Appendix Figure A.1, this statement is false. Similarly, an investigation of these cases was promptly archived in Congress by the government's political allies in 1998 (Congreso de la República del Perú, 2002).

<sup>&</sup>lt;sup>10</sup>Mcmillan and Zoido (2004) analyze bribe receipts from Vladimiro Montesinos, the head of Perú's intelligence services. The authors show that bribes to the media (newspapers and television channels) were much larger than those to politicians from opposition parties or judges, revealing how much power and control they had on the press. Levitsky and Ziblatt (2018) states that the Fujimori government was "masterful at buying out its critics, particularly those in the media". For example, the government was able to get specific journalists dismissed from the leading TV channels and had influence on news programming.

<sup>&</sup>lt;sup>11</sup>Unfortunately, there is no systematic digital record of newspaper articles circulated in Perú for the relevant period of study.

Figure 1: Number of News Articles Including "Forced Sterilizations + Peru", by Year



**Notes**: The figure shows the quantity of news articles in the Factiva database containing the words "forced sterilizations + peru" in the solid blue line and articles with "sterilizations + peru" in the dashed red line, by year of publication.

Consistent with the government's control of the news, only after 2001 we observe a sharp spike in the number of articles talking about the alleged human rights violations during the family planning campaign.

After illegally winning his third election in 2000, Fujimori faced well-founded claims of widespread corruption. The resulting protests ended up forcing his resignation from the presidency in September 2000. During the transition government, isolated complaints about the sterilization campaign surfaced in the press but were framed as unrelated incidents. It was not until September 2001 – when the new democratically elected government took power – that the new Minister of Health, Luis Solari, announced an investigation on the AQV campaign would soon begin. 12 Following the executive's actions, Congress established a commission to investigate the way in which the campaign had been rolled out. In August 2002, after months of research, the head of the committee, Hector Chávez Chuchón, filed a constitutional indictment against Fujimori and three of his Ministers of Health, for the role they played in AQV campaign (Burneo, 2008). This constitutional indictment was widely reported in national and international media outlets, and thus, we treat this event as the one triggering the nationwide disclosure of the violations committed during the AQV campaign. Moreover, the salience of this indictment has only continued to grow over the years, as it set the legal precedent for the public trial of Fujimori and his Ministers of Health (the trial began on March 2021 and is still ongoing). Finally, this indictment, along with other charges, prepared the legal background for the creation of the registry of victims that we use in the empirical analysis (detailed in the next section). We summarize the events leading up to the disclosure of the alleged human rights violations occurring during the AQV campaign in Online Appendix Figure A.2.

Overall, the evidence indicates that the AQV campaign was a salient event in the municipalities where it took place, even for people who did not attend. However, the government played a large role in suppressing the information about the abuses that happened during the campaign, and this information was only publicized after the regime had fallen, in 2001. We hypothesize that the dissemination of this information played two roles among people living in municipalities where forced sterilizations took place. On the one hand, it informed them that the campaign (which they most likely knew about) provided health services to the population using methods that led to serious human rights violations. On the other hand, this information increased the salience of these events among people living in these municipalities. More details about the planning and implementation of the program, as well

<sup>&</sup>lt;sup>12</sup>This announcement was reported by the BBC (Sánchez, 2001), one of the first major international media outlets to report on the campaign and the alleged human rights violations that had taken place.

as relevant results from posterior investigations are provided in Appendix B.

## II. Data and Descriptive Statistics

#### A. Data Sources

For our empirical analysis, we draw from multiple sources of data.

Demographic and Health Surveys 1991-2017. For our main outcome variables, we use the Peruvian Demographic and Health Survey (DHS), which is available from 1991 until 2017 <sup>13</sup>. The DHS waves used here are nationally representative cross-sectional surveys conducted before the campaign disclosures (1991, 1992, 1996, 2000) and after (yearly, between 2004-2017). We have information on our main outcomes of interest for 329,630 women aged 15-49 and their children under five years of age. Importantly, these surveys include information on the municipalities where the respondents live, which allows us to link them to the number of forced sterilizations reported during the campaign.

Exposure to information about human rights violations during the family planning campaign may have affected women's willingness to seek medical advice on family planning, to seek prenatal care and medical assistance during birth, and more generally, to seek medical care for their children (if needed). Our main outcome variables in the analysis are thus the usage of contraceptive methods, usage of prenatal care and delivery services, child health outcomes, and usage of health facilities.

Contraceptive usage is relatively low in our sample, with only 55% of women of childbearing age reporting to be currently using a contraceptive method. Outcome variables related to the use of prenatal care and delivery services and child health are presented using two indices. We first construct an index of prenatal care and delivery, which includes survey responses on whether the woman received any prenatal care during her pregnancy, whether she gave birth at home (as opposed to institutional deliveries), and whether any qualified personnel assisted the birth. 9% of the women in the sample received no prenatal care at all and 22% delivered their children at home (see Online Appendix Table A.2, Panel A). Responses are standardized with respect to baseline year (2000) and then averaged, hence lower values of the index imply lower usage of these services.

Our child health index employs survey questions asking whether the child is moderately

 $<sup>^{13}</sup>$ The 1991-1992 rounds of the DHS were obtained from (DHS and Program, 2018) and the 1996-2017 rounds were obtained from (INEI, 2018)

or severely stunted (height-for-age z-score below two standard deviations), moderately or severely underweight (weight-for-age z-score below two standard deviations), and whether the child was recently sick with fever, cough, or diarrhea. On average, 46% of them report having been sick with fever, cough, or diarrhea in the past four weeks. Again, these variables are standardized with respect to the baseline year (2000) and averaged. Lower values of the index indicate worse child health outcomes.

Finally, among the sub-sample of children who reported having been sick in the preceding four weeks, the survey asks if they were taken to a health facility and whether it was a private or public center. 42% of sick children were not treated in any health institution. 23% of sick children were treated in private institutions and 37% in public institutions. The summary statistics of relevant variables are shown in Panel A of Online Appendix Table A.2.

Latinobarómetro 1996-2018. We measure trust in different governmental institutions and people in charge of public offices using the Peruvian waves of Latinobarómetro between 1996-2018 (Latinobarometer, 2019). Overall, we have 23,392 respondents in our dataset, with survey responses before (1996-2000) and after (2001-2018) the disclosure of the alleged cases of forced sterilizations. We present summary statistics of relevant variables in Panel A in Online Appendix Table A.3.

Electoral Outcomes 1998-2018. To estimate the heterogeneity of our main effects by baseline support for Fujimori's party, as well as the effects on later voting outcomes, we collected information on municipal mayoral elections between 1998 to 2018, which we obtained from the Jurado Nacional de Elecciones (JNE, 2018). Panel B in Online Appendix Table A.3 shows the corresponding summary statistics.

Forced Sterilization Victims. Data on the incidence of allegedly illegal sterilizations during the government's AQV campaign were obtained from the Registry of Victims of Forced Sterilizations (REVIESFO, for its acronym in Spanish). This registry was created in December 2015 by the Ministry of Justice (MINJUS, 2019). The main objective of the registry was to provide victims with free priority access to legal counseling, psychological support, and medical assistance for potential sequels associated with an alleged forced sterilization. Even though women have not been offered monetary compensation, anecdotal reports from REVIESFO's senior officials suggest that some victims are hoping to receive reparations in the future if the perpetrators are found guilty in court.

In 2016, the MINJUS organized multidisciplinary groups of professional workers (health

personnel, lawyers, psychologists, and translators) to collect data on the victims in three waves.<sup>14</sup> The data we use includes all victims registered until August 2021.

The information on each alleged victim of illegal sterilization was carefully verified. Women interested in adding their names to the registry were required to complete a questionnaire and document their claims with lawyers, psychologists, and translators. At the verification stage, each alleged victim had to be checked by a medical specialist, who, after determining whether or not the person had been sterilized at some point in time, would then send a detailed report to the regional office of the MINJUS. Furthermore, each case was checked against the medical records of the victim in the corresponding regional office of the Ministry of Health (MINSA for its acronym in Spanish), when available. An investigation for each case may take up to 30 days, during which officials would determine where and when the sterilization took place. Once all the information had been verified, the victim was included in the registry. There are a total of 6,794 women registered with REVIESFO, with cases reported in 378 of 1,874 municipalities (21%, see Panel B of Online Appendix Table A.2). Online Appendix Figure A.3 shows the geographical distribution of registered cases included in REVIESFO. <sup>15</sup> In the next sub-section, we perform a series of empirical exercises to validate the representativeness and coverage of these data.

#### B. Validation of REVIESFO

Despite extensive efforts made by officials in REVIESFO, the actual number of victims is likely higher than the number of recorded cases, but the true proportion is unknown. Some NGOs estimate that only about 10% of the more than 260,000 women sterilized during the campaign provided consent and had sufficient information about the procedure (Tamayo, 1998). In addition to under-reporting the actual number of victims, registered cases in the dataset may be biased towards specific locations, types of victims, or time of occurrence. In this subsection, we provide evidence that this is likely not the case.

To validate the information in REVIESFO, we use data from the 2009 round of the DHS, which has a large geographic coverage and is likely to capture sterilizations that took place during the 1990's. In particular, the DHS asks respondents "Have you ever used a female

<sup>&</sup>lt;sup>14</sup>In the first wave, between January and March 2016, officials went to five regions with previous reports of cases: Cusco, Cajamarca, Piura, Huancavelica, and Eastern Lima. In the second wave, during July 2016, officials went to four additional regions: Ayacucho, Center of Lima, South of Lima, and San Martin. In the third wave, in the remaining months of 2016, officials went again to the same regions and La Libertad, Huanuco, Junin, and Moquegua. Thereafter, women were allowed to register at their municipalities or at regional MINJUS offices at any time.

<sup>&</sup>lt;sup>15</sup>Shape files for the map come from INEI (2020b).

sterilization method (tubal ligation)?" and follow up asking "In what month and year did you (they) operate (you)?" and where did the procedure take place. We consider that a sterilization was part of the campaign if the respondent says it happened between 1995 and 2000 at a public health care facility. The sterilizations recorded in the DHS include both, consented sterilizations as well as the ones in which the proper procedures were not followed, thus the relevant cases for us are a subset of the total records in the DHS.

Figure 2 reports the total number of women who report in the DHS to have been sterilized in a public health facility by year, along with the total number of sterilizations as reported by the Ministry of Health. Although the DHS does not specify whether any of these sterilizations were performed as part of the campaign, recall that prior to 1996 the procedure was not provided for free in public health facilities, thus the total number of sterilizations in public health establishments was low. Consistent with the timing of the program, Figure 2 shows a sharp spike in the number of sterilized women in 1996 and 1997. By 2001, this number decreases to roughly its pre-program trends (see also Byker and Gutierrez (2021)). Importantly, the reports in the DHS follow the same time profile as the total number of campaign sterilizations per year of occurrence, as reported by MINSA, which are depicted in the dashed red lines.

Figure 3a shows that the time variation in the number of cases reported in REVIESFO matches quite closely that of the number of sterilizations in a public health facility as reported in the 2009 DHS. The red dashed line shows how many victims in the REVIESFO were sterilized in a given year, while the grey solid line represents the number of women reporting having been sterilized in a public health facility in the 2009 DHS. Even though the registry does not cover the universe of alleged victims, the figure shows that the cases recorded in REVIESFO provide meaningful information about the evolution of sterilizations performed by public service providers in the country.

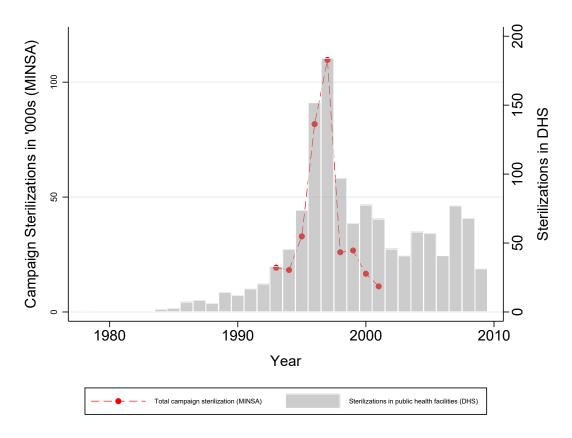
From the DHS, we can identify the municipality where each respondent lives, and thus, we can compare the time and cross-sectional variation in sterilizations in the DHS and REVIESFO.

 $<sup>^{16}</sup>$ This includes the options: MINSA hospital, MINSA health center, MINSA health post, MINSA health worker, ESSALUD hospital, ESSALUD post, army/police hospital, local government hospital, campaign/fair/jornada.

<sup>&</sup>lt;sup>17</sup>The slight increase in the number of sterilizations in the period before the start of the AQV campaign is in line with the patterns observed around the globe – in the early 1990s, female sterilization was the most prevalent contraceptive method in the world (da Costa Leite, Gupta, and do Nascimento Rodrigues, 2004). One cause behind this trend was that the surgical procedure got easier, faster, and cheaper (United Nations, 1984; World Health Organization, 1992). Additionally, wealth is an important predictor of the use of sterilizations in the pre-campaign years, and during this period we also observed high rates of economic growth in the country.

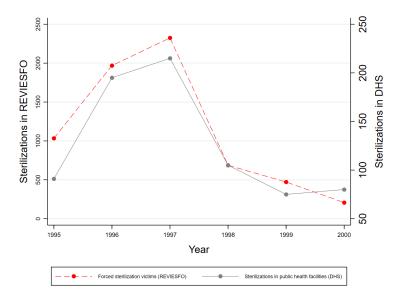
Figure 3b shows a bin scatter plot between the municipality records of sterilizations in the DHS and REVIESFO. The correlation between the two variables is 0.234 (p-value<0.01), showing that these variables are also highly correlated in the cross-section.

Figure 2: Total Number of Reported Sterilizations in Public Health Facilities by Year (DHS 2009) and Number of Reported Campaign Sterilizations (MINSA)

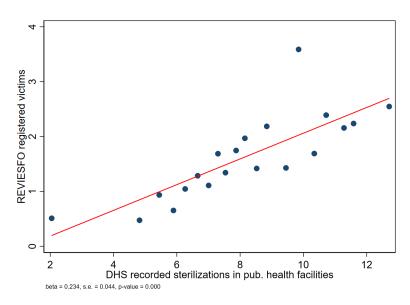


Notes: The figure shows the total number of sterilizations in public health facilities by year of occurrence, registered in the DHS 2009 wave (right y-axis). For the DHS data, we use survey weights. The reported number of sterilizations is based on the following questions: "Have you ever used a female sterilization method (tubal ligation)? (Some women can have an operation to avoid having more children)" and "In what month and year did you (they) operate (you) - Female sterilization?". Public health facilities include: Campaign/fair/jornada. MINSA hospital, MINSA health center, MINSA health post, MINSA health worker, ESSALUD hospital, ESSALUD post, army/police hospital, local government hospital. The Figure also shows the total number of campaign sterilizations in '000s, as reported by MINSA (left y-axis). Sources: DHS 2009 wave, Ministry of Health, Congreso de la República del Perú (2002)

Figure 3: Cross-Sectional and Time Variation in REVIESFO and DHS



(a) Total number of reported sterilizations by year (DHS and REVIESFO)



(b) Correlation between total sterilizations registered in REVIESFO and DHS (observations binned)

Notes: Panel (a) shows the aggregated number of reported sterilizations in public health facilities by year in the 2009 DHS (solid grey line) and REVIESFO (red dashed line). For the DHS data, we use survey weights. Panel (b) shows a binscatter of the total sterilizations registered in REVIESFO (y-axis) and a count of women reported to have been sterilized in a public health facility in the 2009 DHS wave at the municipality level (x-axis). See footnote of Figure 2 for a description of the sterilization variable. Sources: DHS 2009 wave and REVIESFO.

The fact that the variation in both variables is similar indicates that female sterilizations with and without adequate consent mostly coincided, both in the moment and location where they were performed. Furthermore, the fact that the observations in the figure are clustered around the regression line suggests that underreporting is not systematically concentrated in specific municipalities.

We can go a step further in using the data in the DHS to validate REVIESFO by comparing the few observable characteristics of women in the registry with those who report having been sterilized during the years of the AQV campaign. These comparisons are presented in Online Appendix Table A.4. Sterilized women in both the registry and the DHS look remarkably similar in terms of their number of children at the time of the sterilization (4), their age at sterilization (31), and whether they live in an agricultural or rural location (28-35%). The only clear deviation we observe between the reports in the two datasets is a higher share of Quechua-speaking women in the victim registry, compared to the DHS (48% vs. 8%). <sup>18</sup>

To gain a better understanding of how the campaign was implemented geographically and to bolster the argument that the correlation between the DHS and REVIESFO is not led by spurious factors, we investigate which municipality baseline characteristics (from the 1993 census) determine the intensity of sterilizations. In Online Appendix Table A.1, we run a prediction exercise in which the dependent variables are either the number of reports of sterilizations in REVIESFO (columns 1 and 3) or in the 2009 DHS (columns 2 and 4), and the predictors are population, gender shares, indigenous population, education, fertility, <sup>19</sup> and the supply of public health services. <sup>20</sup> We use both OLS and LASSO to run these predictions. <sup>21</sup> As one would expect, the family planning campaign was targeted towards municipalities with higher fertility rates (as proxied by the number of children born in the last five years), which are also the locations with higher shares of Quechua-speaking people, and with lower levels of education. Reassuringly, we observe that similar characteristics are simultaneously predictive of the DHS and REVIESFO sterilization counts, both in the OLS and LASSO specifications.

Finally, one may worry that the selection of sites chosen to collect the data was politically motivated, e.g., some locations where the support for Fujimori's party was particularly high

<sup>&</sup>lt;sup>18</sup>The share of indigenous and Spanish-speaking women surveyed in the DHS are similar to the shares found in the 1993 census. The classification of whether someone is a Quechua speaker is very sensitive to the way the question was asked. We do not have the details on the specific question asked in REVIESFO.

<sup>&</sup>lt;sup>19</sup>Our measure of fertility (births per capita) in 1993 is calculated using data from the population census of 2007 (INEI, 2020a).

<sup>&</sup>lt;sup>20</sup>Our measures of health supply include health centers, doctors and nurses, taken from the health census of 1996 (MINSA, 2022a).

<sup>&</sup>lt;sup>21</sup>To pick predictors of the sterilization count, we apply a penalty parameter that minimizes the BIC.

may have been targeted in order to sway voters. We rule out this possibility in Panel B of Online Appendix Table A.1, where we show that the probability that a municipality appears in the registry and the number of alleged victims is uncorrelated with the support for Fujimori's party in the 1998 municipal elections.<sup>22</sup>

Overall, the data reveals a significant correlation between the reports of alleged illegal sterilizations registered in the REVIESFO and the female sterilizations reported in the DHS. Importantly, this correlation holds in both the temporal and cross-sectional dimensions. Furthermore, individual characteristics of sterilized women in the DHS and the registry are very similar, and the municipality-level intensity of sterilizations in both data sets are very much aligned. While none of the pieces of evidence presented in this subsection is conclusive, the weight of the evidence leads us to conclude that the variation in the REVIESFO data can plausibly be interpreted as a meaningful representation of the distribution of sterilization cases that took place during the AQV campaign.

### III. Empirical Strategy

To identify the causal effect of the disclosure of information on the forced sterilization campaign on a range of relevant outcomes, we use a difference-in-differences (DiD) strategy. We compare individuals living in municipalities that were exposed to the AQV campaign (and its intensity) or not exposed, before and after the campaign started to be publicly debated (i.e., before and after the fall of the Fujimori regime). Thus, survey year and the municipality of residence jointly determine the exposure to the shock induced by the campaign disclosure. We test our main hypotheses by estimating the following regression equation:

$$Y_{ijt} = \beta Post_t \times FS_j + \gamma_j + \delta_t + \nu_{p(t)} + \varepsilon_{ijt}$$
(1)

where  $Y_{ijt}$  is the outcome of interest for individual i, in municipality j, in survey year t.  $Post_t$  takes value 1 if the survey took place after the disclosure in 2001.  $FS_j$ , denotes our treatment variable in municipality j as reported in REVIESFO. This variable can be either the number of women illegally sterilized in municipality j during the campaign period or a dummy for whether any women reported being illegally sterilized in municipality j. Given the skewed distribution of the intensity of the program and the large number of zeroes, we

<sup>&</sup>lt;sup>22</sup>The lack of correlation between the presence of reports and its intensity also speaks against the possibility that in localities where the support for Fujimori was higher, local implementing officers may be more willing to achieve the targets regardless of the means to do it.

apply the inverse hyperbolic sine transformation (IHS) (Johnson, 1949; Friedline, Masa, and Chowa, 2015).

Finally, we account for any municipality-specific, time-invariant factors through the inclusion of municipality fixed effects  $(\gamma_j)$ , and for any time-specific shocks by including survey year fixed effects  $(\delta_t)$ . The aggregate time profile of our main outcome variables is controlled for by including province-specific linear trends in the regressions  $(\nu_{p(t)})$ . Standard errors are clustered at the treatment unit level, the municipality (j). Through our main specification, we are able to uncover the average treatment effect on the treated (ATT) using a two-way-fixed effect (TWFE) estimation approach because our setup does not involve staggered adoption of the treatment (Roth et al., 2023). As a robustness check, we can also account for other potential determinants of the demand for health care and child health outcomes by adding a vector of individual-level time-varying covariates  $X_{ijt}$  in the regression equation, which include the ethnicity of the respondent (mother of the child), her highest educational attainment, age, and whether the respondent lives in a rural area.

We are interested in the coefficient  $\beta$ , which is estimated using variation in the intensity (presence) of the AQV campaign across municipalities within the same province trend, before and after the campaign disclosure. In the next section, we extend this DiD specification to study the persistence of the effects over time and show the validity of the parallel trends assumption in an event study framework.

# IV. Forced Sterilizations, Health Outcomes and Service Utilization

#### A. Main Results

The start of public discussions around the way female sterilizations were conducted during the AQV campaign may have led to a reduction in the usage of health services by women in the municipalities where the campaign took place. This should be especially relevant for outcomes related to the usage of family planning methods, and professional health services for both women and their children.

The raw data show patterns consistent with our main hypotheses. Online Appendix Figures A.4a to A4.c present binscatter plots relating our three main outcomes variables (contraceptive use, delivery index, child health index) and our treatment (total number of sterilizations recorded in the REVIESFO in the corresponding municipality, using the IHS transforma-

tion), before and after the change of the information environment.<sup>23</sup> Before the information revelation, we observe no correlation between treatment intensity and contraceptive use and child health, and a small positive association with the delivery index. After 2001, these correlations change significantly. Municipalities with more reported sterilizations have less usage of contraceptive methods and children have a worse health status.<sup>24</sup> The correlation between sterilizations and usage of pre-natal and delivery services and sterilizations is still positive in the post-2001 period, but it is smaller than in the pre-period. At the bottom of the three graphs, we provide a statistical test on the difference in the correlation pre- and post-2001 and show that in all cases the difference is negative and marginally significant. Online Appendix Figures A.4d to A.4c show that these relationships are starker once we partial out municipality and time fixed effects and province-specific trends, which we use in our main specification.

We test whether the patterns in the raw data are causal in Table 1, where we display the main results following Equation 1. We use two different specifications. In Panel A, we exploit all the variation in the data, and the main independent variable is the total number of victims registered in REVIESFO (using the IHS transformation, our preferred specification). In Panel B, our treatment is defined as a dummy taking the value of one if any victim was registered in the municipality.

After 2001, women in municipalities with a 10% higher incidence of reports of illegal sterilizations are 0.9% less likely to use contraceptive methods in the years after the release of information about the campaign (column 1).<sup>25,26</sup> We obtain a similar result if we use the dummy specification in Panel B, where we show that exposure to any alleged illegal sterilizations during the AQV program leads to a 4.7 percentage points (9%) drop in the usage of contraceptive methods. Modern contraceptive methods delivered through public health facilities represented 79% of the country's total in 2001, and hence a reduction in the usage of these methods may reflect the fact that women are less likely to seek family planning services

<sup>&</sup>lt;sup>23</sup>To make the figures comparable, we limit the sample to municipalities that appear in the DHS at least once in the pre- and post-treatment periods.

<sup>&</sup>lt;sup>24</sup>Note that in the pre-treatment period we have 4 survey rounds, whereas in the post-treatment period there are 14 survey rounds available. This is reflected in the dispersion of the data shown in Online Appendix Figures A.4a to A.4f, where the bins fit much more precisely the regression line in the post- than in the pre-treatment period.

<sup>&</sup>lt;sup>25</sup>Contraceptive methods include birth-control pills, IUDs, injections, foam/jelly, condoms, periodic abstinence/withdrawal, Norplant, emergency contraception, and sterilization. The results are unchanged if we exclude sterilizations from the definition of this variable.

<sup>&</sup>lt;sup>26</sup>We follow the recommendation by Bellemare and Wichman (2020) to calculate the elasticities in a linear-arcsinh specification. The elasticities are evaluated at the sample means of y and x, using the following formula:  $\hat{\xi}_{yx} = \frac{\hat{\beta}}{y} \frac{x}{\sqrt{x^2+1}}$ .

in these facilities. We return to this point later in this section.<sup>27</sup>

<sup>&</sup>lt;sup>27</sup>The overall reduction in contraceptive usage is driven by reductions of modern contraceptives, which are the ones typically recommended by health professionals (see Online Appendix Figure A.5). We do not see a differential change in the usage of folkloric methods. Following the lower usage of contraceptives, we also document that fertility rates (as measured by the total number of children and the number of children born in the past three years) increased after the disclosure of the alleged abuses during the campaign.

Table 1: Forced Sterilizations, Health Care Usage, and Child Health (DHS)

	(1)	(2)	(3)	
	Currently	` /	Child Health	
	Using	and		
	Contraceptives	Delivery Index	Index	
Panel A: Number of Forced Steri	ilizations Report	ed (IHS)		
IHS (Num. of Forced Sterilizations	-0.015	-0.047	-0.021	
Reported) $\times Post$ 2001	(0.003)	(0.007)	(0.004)	
Panel B: Any Forced Sterilization		0.115	0.051	
Any Forced Sterilization	-0.047	-0.115	-0.051	
Reported (1=Yes)× $Post$ 2001	(0.009)	(0.024)	(0.018)	
Mean Dep. Var.	0.547	0.356	0.138	
Observations	329629	152817	160965	
Year F.E.	Yes	Yes		
	res	100	Yes	
Municipality F.E.	Yes	Yes	Yes Yes	

Notes: The Table shows regression results following Equation 1. In column (1), the regression is at the woman level. In columns (2) and (3) the regressions are at the child level. The prenatal and delivery index is composed by: 1) no prenatal care received 2) birth at home 3) birth assistance (other than relative). The child health index is composed by: 1) child was sick recently (diarrhea, fever, cough) 2) child is underweight 3) child is stunted. Dependent variables in columns 2 and 3 are standardized (with mean 0 and standard deviation 1) with respect to baseline year 2000. Lower values indicate worse outcomes. Standard errors clustered at the municipality level are included in parentheses. Sources: DHS waves 1991-2017 and REVIESFO.

Municipalities with 10% more reported cases of illegal female sterilizations, after 2001, show a 4.4% lower utilization of prenatal care and professional help when giving birth. Child health in these municipalities is also 4.9% significantly worse (columns 2 and 3 in Panel A, respectively). These results are consistent with the idea that in places with a higher incidence of reported illegal sterilizations, women learning about the alleged human rights violations were more likely to distrust health service providers, leading to lower maternal health service usage and deterioration of child health. Panel B (columns 2 and 3) shows that exposure to the alleged illegal sterilizations caused a decrease in our maternal health service usage index of  $0.12\sigma$  (32.3%) and the child health index is reduced by  $0.05\sigma$  (36.2%) in the years after the fall of the Fujimori regime.

As discussed above, the sterilizations campaign was conducted through "health fairs", which were widely advertised and very salient to people in the municipality. Thus, citizens in these localities are likely to have been aware of the campaign, but only learned about the abuses that occurred in its implementation after the regime fell and these facts were widely discussed. Our results could thus be driven either by the information content of the wider dissemination in the post-2001 period or due to the increased salience of the events.

The magnitude of the effects documented in this section represents the comparison between respondents in municipalities where forced sterilizations are alleged to have happened and those in municipalities without reports, before and after the disclosure of information. These effects are thus likely to be a lower bound of the true effect of the information dissemination, since some people in non-affected municipalities may have also changed their health-seeking behavior upon learning about the abuses committed during the campaign.

The results on prenatal care and delivery service usage or child health are not caused by the standardization or aggregation of the variables. Online Appendix Figures A.6a and A.6b show the regression results on each of the variables included in these indices. Women are less likely to receive prenatal care, more likely to give birth at home, and less likely to receive qualified birth assistance (other than from a relative). Children in affected areas tend to be shorter and have lower body weight after the campaign disclosure and are more likely to report being sick in the four weeks preceding the survey (Online Appendix Figure A.6b).<sup>28</sup>

<sup>&</sup>lt;sup>28</sup>We also investigate whether campaign exposure affected vaccination rates. The results are shown in Online Appendix Table A.5, where we focus on whether the child received tuberculosis and measles vaccines and the first doses of diphtheria, pertussis, tetanus, and polio vaccines and a dummy for whether the child received all vaccinations according to the Peruvian vaccination schedule (column 5). We do not find significant reductions here, which could be explained by the fact that vaccination rates have always been very high in Perú (see the third row of Online Appendix Table A.5).

The results on our main outcome variables are qualitatively similar if instead of using the absolute number of sterilizations in REVIESFO as the main independent variable, we use the per capita number of reported sterilizations (multiplied by 1,000 for exposition purposes). These results are shown in Panel A of Online Appendix Table A.6. Our results are not driven by the inclusion of individual-level covariates and are virtually unchanged if these covariates (age, ethnicity, respondent lives in rural area, years of education of respondent) are included (Panel B of Online Appendix Table A.6).

The effects of the disclosure of information about the AQV campaign on child health are partially explained by the fact that, after 2001, mothers in affected areas were less likely to seek professional healthcare services when their children were sick. To investigate this, we use data from the DHS, where women are asked whether each of their children under 5 had been sick within the past four weeks and whether they took the child to a professional health service provider. Table 2 shows that in areas where the number of reported cases of illegal sterilizations is 10% higher, women are 0.7% less likely to seek professional health care for their sick children (Panel A, column 1). The reduction in professional health care is even more pronounced in public health facilities, where women are 1.6% less likely to seek care (column 2) if the incidence of illegal sterilizations was 10% higher. Instead, the same increase in the incidence of the campaign generates an increase of 1.0% in the proportion of women seeking professional health services from private providers (column 3). The increase in the usage of private health facilities is not enough to compensate for the large drop in the usage of public health services.<sup>29</sup> The results using an indicator for exposure to the campaign instead of the intensity are shown in Panel B for completeness.<sup>30</sup>

<sup>&</sup>lt;sup>29</sup>We do not observe that the usage of informal or traditional health providers changes systematically between areas more and less affected by the campaign after the disclosure. These results are available upon request.

<sup>&</sup>lt;sup>30</sup>Note that the question of whether mothers seek professional care for their children is only asked if the child reports having been sick. To avoid using a potentially endogenously selected sample, we impute a zero for children who do not report a recent event of sickness. Online Appendix Table A.7 shows the results of the regressions in the restricted sample of children who had reported a recent sickness, and the results are qualitatively similar, with larger magnitudes. This is expected, given that these results comprise the effect of the incidence of sickness among kids and mothers' health-seeking behavior.

Table 2: Forced Sterilizations and Health Seeking Behavior (DHS)

	(1) Sick Child	(2) Sick Child	(3) Sick Child	
	Received	Received	Received	
	Any Health	Private Health	Public Health	
	Care	Care	Care	
Panel A: Number of Forced Ster	ilizations Repo	orted (IHS)		
IHS (Num. of Forced Sterilizations	-0.005	0.003	-0.009	
Reported) $\times Post \ 2001$	$(0.003) \qquad (0.002) \qquad (0.002)$			
Panel B: Any Forced Sterilizatio	n Reported			
Any Forced Sterilization	-0.011	0.012	-0.024	
Reported (1=Yes) $\times Post$ 2001	(0.010)	(0.006)	(0.009)	
Mean Dep. Var.	0.266	0.105	0.170	
Observations	172645	172250	172169	
Adj. R-squared	0.018	0.030 $0.025$		
Year F.E.	Yes	Yes	Yes	
Municipality F.E.	Yes	Yes	Yes	
ProvinceXTime	Yes	Yes Yes		

**Notes:** The Table shows regression results following Equation 1. Dependent variables take the value of 1 if the condition is true, and zero otherwise. To avoid using a potentially endogenously selected sample, we impute a zero for children who do not report a recent event of sickness. The results with the restricted sample (missing observations for healthy children) can be found in Online Appendix Table A.7. Standard errors clustered at the municipality level are included in parentheses. Sources: DHS waves 1991-2017 and REVIESFO.

#### B. Identification Assumption and Time Profile of the Effects

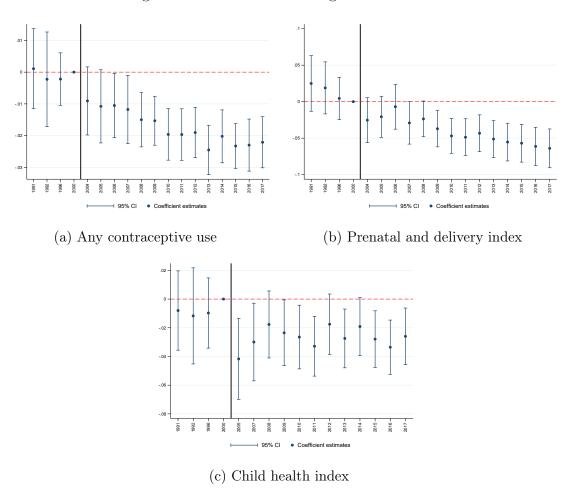
The identification assumption of the causal effects of exposure to the campaign disclosure is that, absent the campaign, after controlling for the relevant fixed effects and province-specific trends, the outcomes of interest would have behaved similarly in municipalities experiencing different levels of intensity in the implementation of the sterilization campaign. To empirically assess the validity of our identification assumption, we check whether there are any discernible differences in our main outcomes before the campaign disclosure. We execute the analysis laid out in Equation 1, and using our preferred specification in an event study framework where we interact the treatment with dummies for every survey year available, which includes four pre-treatment periods, and fourteen post-treatment observations.

The results for our main outcomes of interest, namely, whether the respondent uses any type of contraceptive methods, the index for prenatal and delivery services, and a child health index, are shown in Figure 4 (see Online Appendix Table A.8 for the corresponding regression results). The omitted category in the analysis is the survey year in which the campaign ended (2000). There are no statistically significant differences in our three main outcome variables in the pre-disclosure period, supporting the identification assumption. We additionally show that there are no differential pre-trends in strong predictors of our outcome variables in Online Appendix Figure A.8.<sup>31</sup>

Figure 4 also shows the time profile of the effects. Remarkably, the negative effects of the campaign disclosure in municipalities affected by the AQV campaign hold – and in some cases are magnified – until our last year of data, 17 years after the campaign had ended. Similarly, we do not observe the presence of pre-trends and the long-lasting effects of exposure to information about the AQV campaign on health-seeking behaviors (see Online Appendix Figure A.7). In the following sections, we study the underlying mechanisms for these effects and their persistence.

<sup>&</sup>lt;sup>31</sup>In this figure, we use data from the 1996 round of the DHS and predict the three main outcomes of our study using the following respondent characteristic: marital status, ethnicity, total number of children ever born, lives in rural area, highest educational attainment, wealth index, public clinics in municipality per capita in 1996. We then use the betas from this exercise to produce predicted values of the outcomes in the 1991, 1992, 1996, and 2000 rounds of the survey. We run a similar event study as in our main specification, using the 2000 round as a reference. Online Appendix Figure A.8 shows no differential pre-trends in these predicted outcomes for any of the three main outcome variables.

Figure 4: Pre-trends and Long-term Effects



**Notes**: Coefficients in the above figures represent regression results of Equation 1, replacing the post-dummy with year dummies. The regression results underlying the coefficients displayed are shown in Online Appendix Table A.8. The y-axis shows the coefficient estimates and x-axis the survey waves. The omitted category is year 2000.

#### C. Potential Alternative Interpretations

One concern about the validity of our results is the reliability of the data on our main measure of the incidence of forced sterilizations. Subsection II.B shows that the reports contained in the REVIESFO registry correlate well, both in the time- and cross-sectional dimensions, with reports of female sterilizations conducted in public health facilities, as reported in the DHS. Additionally, we showed that the reports in REVIESFO are not systematically biased toward specific municipalities. We now perform two additional analyses to show that our results depend neither on the source of data used for our main independent variable nor that REVIESFO may be capturing spurious variation.

First, we repeat the analysis shown in Table 1, but using the reports from the DHS on

the number sterilizations in a public health facility carried out between 1996 and 2000 as the main independent variable (using the IHS transformation). As mentioned before, this measure includes campaign sterilizations, plus others that took place independently, and thus the variation partially represents the one created by the AQV campaign. The results are shown in columns (1), (3), and (5) in Table 3. Across the board, we find quantitatively similar results, though the result for the child health index is imprecisely estimated.<sup>32</sup>

Second, both measures of the incidence of sterilizations may contain measurement error. For example, the DHS count of sterilizations may have incorrectly recorded the location or time of the procedure reported by the respondent. Similarly, the REVIESFO reports may be capturing slight differences in the effort put by different teams to get alleged victims women to register. To the extent that both datasets reflect part of the true variation in the program intensity, we can use an instrumental variable strategy to parse out the noise from the signal. Columns (2), (4), and (6) in Table 3 show the results of a set of regressions in which we use the REVIESFO sterilization count to instrument for the DHS sterilization count. The results of the first stage regressions are depicted in the second to last row in Table 3. As expected, there is a positive and robust association between our two measures of program intensity, delivering partial F-values ranging between 84.7 to 119.7 (reported at the bottom of the table.) The second stage results are qualitatively similar to our main results for the three main outcomes.<sup>33</sup> Classical measurement error in the independent variable causes attenuation bias, and consistent with this, we find that the magnitude of our coefficients in the IV specification is larger for all three main outcomes. We conclude that any potential measurement error in our main treatment variable is unlikely to cause any systematic biases in the estimation of our treatment effects.<sup>34</sup>

<sup>&</sup>lt;sup>32</sup>As in Section II, we use the 2009 DHS wave to compute how many women were sterilized in a public health care facility between 1996 and 2000. As just a subset of municipalities are covered in every DHS wave, we have a smaller sample size than in our baseline specification.

<sup>&</sup>lt;sup>33</sup>Note that this IV strategy is used to correct for potential measurement error, rather than to reinforce the causal interpretation of the results, which is warranted by the parallel trends in our difference in differences specification.

<sup>&</sup>lt;sup>34</sup>For completeness, we present the same set of results for the health care usage outcomes in Online Appendix Table A.9. The conclusions are similar to those from our main specifications.

Table 3: Forced Sterilizations, Health Care Usage, and Child Health (DHS): OLS and IV Specifications

	(1)	(2)	(3)	(4)	(5)	(6)
	Currently Using Contraceptives		Prenatal Care and Delivery Index		Child Health Index	
IHS (Num. of Reported Sterilizations DHS) $\times Post$ 2001	-0.017 (0.002)	-0.018 (0.005)	-0.032 (0.006)	-0.061 (0.012)	-0.006 (0.006)	-0.034 (0.008)
Mean Dep. Var.	0.545	0.545	0.409	0.409	0.163	0.163
Observations	259572	259572	116454	116454	122308	122308
Year F.E.	Yes	Yes	Yes	Yes	Yes	Yes
Municipality F.E.	Yes	Yes	Yes	Yes	Yes	Yes
1st stage Wald F-stat		84.703		112.756		119.727
$\beta^{1stStage}$		0.664		0.723		0.729
		(0.072)		(0.068)		(0.067)
Method	OLS	2SLS	OLS	2SLS	OLS	2SLS

Notes: Regression results in columns 1, 3, and 5 follow Equation 1, where the measure of sterilization exposure is how many women were sterilized according to the 2009 DHS. Sterilizations according to DHS are all women sterilized between 1995 and 2000 in a public health facility. Regression results in columns 2, 4, 6 follow a two-stage least squares approach where the number of sterilizations recorded in the 2009 DHS is instrumented with the number registered in the REVIESFO in the corresponding municipality. See the note of Table 1 for the definition of the dependent variables. Standard errors clustered at the municipality level are included in parentheses. Sources: DHS waves 1991-2017 and REVIESFO.

If municipalities targeted by the campaign systematically differ from those not targeted, and they follow different time trends in healthcare use and child health measures, our main estimates may be biased. As reported in Subsection II.B, the AQV campaign was conducted with higher intensity in municipalities where fertility rates were higher, and those with a higher proportion of Quechua-speaking population at baseline. To alleviate the concern of a potential differential trend in outcomes, we include in our main specification flexible trends in baseline measures of variables that may determine health outcomes at the municipality level, taken from the 1993 census, namely fertility, the share of the indigenous population, and labor market participation (INEI, 2019). Online Appendix Table A.10, where we include in the main specification interactions between the variables mentioned before and survey year dummies, shows that the coefficients are similar to our baseline specification, albeit smaller for the first two outcomes and slightly less precise (especially in Panel B).

We interpret our results as being driven by women who were exposed to public discussions about the alleged crimes committed during the campaign. However, given the scale of the sterilization program, it could be the case that women directly affected by the campaign are the ones who are less likely to trust public health services and reduce their usage, leading to worse child health outcomes. We present three pieces of evidence that rule out this possibility. First, the effects are only detectable after 2001. If it was the case that women directly affected by the campaign are driving the results, then we should see effects for the years after the sterilization and during the period 1996-2000 (i.e., we would observe pre-trends before the information dissemination). Second, we run the heterogeneity of the main results by the age of the respondent. Women under the age of 14 by the end of the campaign could not have been sterilized as part of the program. Panel A of Online Appendix Table A.11 shows that the magnitude of the treatment effects is the same for women who were old enough to have potentially been directly affected as for younger women. This implies that some information was transmitted to women who were not directly affected by the campaign. Third, in Panel B of Online Appendix Table A.11, we replicate our baseline specification and exclude all women who report having ever been sterilized and the results are identical in this sub-sample, which reassures us that our findings are not only driven by women directly affected by the campaign or that the results are mechanical (i.e., driven by the fact that sterilized women do not need other contraceptives or pre-natal and delivery care).

One additional concern may be that municipalities targeted by the campaign also saw a decrease in the supply of health services in the years after the fall of the Fujimori regime. If that were the case, our results would be driven by changes in the supply side, rather than the demand, as we argue. We use data on health centers and medical personnel to

study this possibility (MINSA, 2022b). Online Appendix Table A.12 shows that, after 2001, municipalities more affected by the campaign did not have fewer public health facilities or health professionals (doctors or nurses) per 1,000 inhabitants, compared to municipalities with lower or no incidence of the campaign.

Internal migration may generate a downward bias in our estimates since migrants have a lower exposure intensity to information about the abuses that took place as part of the campaign. To investigate whether migration leads to a potential bias in our estimates, we repeat our main specification and interact the main DiD term with an indicator for whether women who respond had ever moved (and include in the specification the corresponding double interactions). Online Appendix Table A.13 shows that the regression results are similar for women who have never moved as for the overall sample, thus migration does not seem to generate a downward bias in our estimates, suggesting that the treatment effect was equally effective, even if exposure was potentially lower for some respondents.

Finally, our treatment period starts in 2001, when the Fujimori regime ended. During his government, there were several other human rights violations (e.g., during the internal conflict or against political opponents), and the government was plagued with corruption scandals. The news about these other events was more present in the public discussion after 2001. If these events affected the population's trust in the government, they could explain the reduction in the demand for public services. However, note that for this to be the main driver of our results, we would need to explain why these other events may have differentially affected people in municipalities where the sterilization campaign took place.

# V. What Explains the Effects of Campaign Exposure?

The results in previous sections show significant effects of exposure to cases of alleged human rights violations during the implementation of the AQV campaign on the usage of contraceptive methods, usage of prenatal and delivery services, and child health. What mechanisms are primarily responsible for driving these effects? In previous research, Alsan and Wanamaker (2018) show that the revelation of an experiment in Tuskegee (US) in which black citizens with syphilis were monitored but not treated (despite the availability of effective medicines) led to reduced trust in health service providers and higher mortality rates. These results were driven by individuals with similar characteristics to the experimental subjects, i.e. older black men living closer to the experimental site who learned about a potential threat through social identification with the victims, and responded accordingly. Martinez-Bravo and Stegmann (2022) show that the use of vaccination teams for strategic military purposes in Pakistan led

to lower trust in vaccines and lower vaccination rates, and the results were driven by areas where the support for Islamist groups was high. Instead of social learning through individual identification, they show that the main mechanism is one of learning through political and religious identification.

Both of these mechanisms could be at play in our setting. First, while the campaign targeted areas in the country where fertility rates were high, these areas were also more rural and had a higher concentration of indigenous population and lower educational levels. The mechanism of learning through social identification would imply that we should observe that rural, indigenous, and low-educated women are the ones driving the results. Second, the diffusion of information about the alleged human rights violations in the AQV campaign may have been spearheaded by opinion leaders who opposed the Fujimori regime. The hypothesis of learning through political identification would thus imply that we should observe a larger response in areas with lower support for Fujimori at baseline.

A hypothesized alternative mechanism is the disappointment of political supporters of the government in charge of the execution of the policy upon learning about the alleged human rights violations. During Fujimori's term as President, the political and economic crisis of the 1980s was greatly alleviated and the government's social policies led to an unprecedented reduction in poverty rates and increased access to public services, especially for poor and underserved communities. As a consequence, his party had broad support, leading to a landslide victory in his first reelection run in 1995 and winning many municipal governments in the 1998 local elections. Learning that some of the social policies carried out during Fujimori's term may have been executed by means of abuses and violations of basic human rights may have led to deep disappointment among his supporters. The revelation of abuses committed by a democratically elected government could have caused the government's supporters not only to reduce their trust in the government itself, but more broadly in government institutions.

In the following subsections, we empirically test the relevance of each of these potential mechanisms, starting with the latter.

### A. Political Disappointment and Health Service Usage

If supporters of the Fujimori government felt disappointed by learning about the abuses committed during the implementation of the AQV campaign, we should observe that people in affected municipalities where the support for the government was larger at baseline had a stronger response to the disclosure of information about the alleged forced sterilizations.

In Panel A of Table 4, we test this hypothesis by presenting the results of a specification that extends that on Equation 1 by including a heterogeneity term that interacts the intensity of alleged illegal sterilizations, the indicator for post-2001, and a dummy variable for whether voters in the municipality were strong supporters of Fujimori's party, i.e. if the vote share for Fujimori's party in the 1998 municipal elections was above the median (25.85%). We also include in this specification all the relevant double interaction terms (see table notes for the precise specification).

The 1998 local elections were the last legally valid election in which Fujimori's party participated before the disclosure of the information on the potential abuses committed during the AQV campaign.<sup>35</sup> Importantly, it's been widely documented that this election was the unofficial start of Fujimori's reelection bid (Tanaka, 1999; Vargas León, 2002; González, 2006). During the campaign, the president himself traveled intensely around the country to personally endorse candidates running for his party, and the core message in the electoral rallies was around what the central government had been able to deliver to those communities. The evidence therefore suggests that we can interpret the vote share for Fujimori's party in the 1998 municipal elections as a good reflection of the support for the central government at the time.

The results in Panel A of Table 4 show that the negative effect of the disclosure of the human rights violations occurring during the AQV campaign on contraceptive usage, usage of maternal health services, and child health are entirely driven by municipalities where the baseline support for Fujimori's party was high. In all cases, the treatment effects for those municipalities with below-the-median vote share for Fujimori's party are very close to zero and statistically insignificant. This is consistent with the interpretation that learning about the specifics of the campaign led to greater disgruntlement among former Fujimori supporters, who then reduced their demand for public health services, leading to worse child health outcomes. Note that this result rules out the hypothesis that the main mechanism underlying our main results is learning by political identification, as in Martinez-Bravo and Stegmann (2022), since this would imply that the results were driven by opposition strongholds.

If disappointment with the government among its supporters is the main driver of our core results, we should observe that municipalities with a higher incidence of alleged illegal sterilization also reduced their support for Fujimori's party *after* the disclosure of information about the abuses. We test this in Panel B in Table 4, where we evaluate the treatment effects on a variety of relevant political outcomes.

<sup>&</sup>lt;sup>35</sup>Fujimori ran for reelection in 2000. International and local election observers raised several concerns about the reliability and representativeness of the electoral results.

Table 4: Forced Sterilizations, Disappointed Supporters, and Support for Fujimori's Party

Panel A: Main Effects, by Baseline Support for Fujimori's Party

	(1)	(2)	(3)	
	Currently	Prenatal	Child Health	
	Using	Care and		
	Contraceptives	delivery	Index	
		$\operatorname{Index}$		
IHS (Num. of Forced Sterilizations	-0.002	-0.009	-0.010	
Reported) $\times Post\ 2001$	(0.007)	(0.014)	(0.010)	
High Support $\times$ IHS (Num. of Forced	-0.020	-0.053	-0.026	
Sterilizations Reported) $\times Post$ 2001	(0.010)	(0.021)	(0.014)	
Mean Dep. Var.	0.544	0.317	0.119	
Observations	201105	94360	100224	
Adj. R-squared	0.023	0.505	0.103	

Panel B: Support for Fujimori's Party in Municipal Elections

	$(1) \qquad (2)$		(3)	(4)	
	Turnout	Votes Shares	Party Rank	Won	
IHS (Num. of Forced Sterilizations	0.001	-0.013	0.346	0.003	
Reported) $\times Post$ 2001	(0.003)	(0.005)	(0.100)	(0.019)	
Mean Dep. Var.	0.803	0.180	3.965	0.197	
Observations	3241	3241	3241	3241	
Adj. R-squared	0.614	0.434	0.391	0.178	
Year F.E.	Yes	Yes	Yes	Yes	
Municipality F.E.	Yes	Yes	Yes	Yes	
ProvinceXTime	Yes	Yes	Yes	Yes	

Notes: Panel A shows the estimation results of the following Equation:  $Y_{ijt} = \beta_1 Post_t \times FS_j + \beta_2 X_j \times Post_t \times FS_j + \beta_3 X_j \times Post_t + \beta_4 X_j \times FS_j + \beta_5 X_j + \gamma_j + \delta_t + \nu_{p(t)} + \varepsilon_{ijt}$ , where  $X_j$  is equal to one for municipalities with high support for Fujimori in 1998 (above median vote share). Only the main DiD estimate  $(\beta_1)$  and the triple interaction term  $(\beta_2)$  are shown for exposition purposes  $(\beta_4$  and  $\beta_5$  are absorbed by the municipality fixed effects  $\gamma_j$ ). In Panel B, the regressions are at the municipality level and the dependent variables are: 1) turnout (from zero to one); 2) votes shares (percentage of votes); 3) party rank (ranking according to votes); 4) indicator of winning the election. Standard errors clustered at the municipality level are included in parentheses. Sources: DHS waves 1991-2017, REVIESFO, JNE municipal vote share and turnout data (1998-2018).

We include in the analysis all municipal elections between 1998 and 2018. Column 1 shows that voters in municipalities affected by the campaign turn out to vote as often as those in unaffected municipalities. Turning to outcomes that reflect the support for Fujimori's party, the result in column 2 shows that after 2001, the vote share of Fujimori's party was 0.6% lower in municipalities with 10% more registered victims. Consequently, the party ranked higher in the election, i.e., farther from the first position (column 3), but the effects are not large enough to affect the probability that they would win (column 4). 36,37

Overall, we see that the effect of the disclosure of the alleged forced sterilizations is entirely driven by municipalities where the baseline support for the party in power was high, which is consistent with the idea that the main mechanism behind these effects is the disappointment of former political supporters.

## B. Alternative Mechanisms

Table 5 presents a horse race between several alternative mechanisms that could explain our results. We test the hypothesis that our results may be due to learning through individual identification by including in the main specification from Equation 1 interactions between the difference-in-difference term and indicators for whether the respondent is a Quechua speaker, lives in a rural locality, or has completed more than secondary schooling. To test whether information diffusion through traditional media explains our results, we also include an interaction with the strength of radio signal in 2001 (normalized with mean zero).<sup>38</sup> Finally, we also include the interaction term that tests for our political disappointment mechanism, namely, the interaction with whether the support for Fujimori's party was above or below the median.

<sup>&</sup>lt;sup>36</sup>The probability of the party running for election is unrelated to the number of registered victims.

<sup>&</sup>lt;sup>37</sup>These results resonate with the literature documenting that release of information about government malpractices increases accountability, affecting the incumbents' vote share Ferraz and Finan (2008); Larreguy, Marshall, and Snyder Jr (2020)).

<sup>&</sup>lt;sup>38</sup> We use the location and power of all radio transmitting antennas in 2001 to calculate the maximum signal strength in all municipalities at the time of the information disclosure about the AQV campaign. Information on the radio antennas was provided by MTC (2021). We apply the Irregular Terrain Model (Hufford, 2002) (ITM) to calculate the signal loss induced by the distance between the transmitting and receiving antennas and the topography of the municipalities. We follow a similar approach to Olken (2009); DellaVigna et al. (2014); Durante, Pinotti, and Tesei (2019) and use the ITM algorithm to calculate (i) the predicted signal loss given the topography of the municipality, and (ii) the predicted signal loss assuming no obstacles (free space signal loss). We subtract the signal loss from the radio station's transmission power to obtain the predicted signal power in decibels (dB). We keep the highest predicted signal power per municipality for the (i) predicted signal power, and (ii) the free space signal power. In all specifications using the signal power, we control for the predicted free-space signal strength, allowing us to use variation in signal strength caused by topographical characteristics only.

Table 5: Horse Race - Alternative Mechanisms (DHS)

	(1)	(2)	(3)
	Currently Using	Prenatal Care	Child Health
		and	
	Contraceptives	Delivery Index	Index
IHS (Num. of Forced Sterilizations Reported) $\times$	-0.00442	-0.01627	-0.00178
Post 2001	(0.006)	(0.015)	(0.011)
Quechua Speaker $\times$ IHS (Num. of Forced	0.00895	-0.00358	-0.00625
Sterilizations Reported $\times Post$ 2001	(0.008)	(0.025)	(0.018)
Rural $\times$ IHS (Num. of Forced Sterilizations	0.00289	0.03390	-0.02338
Reported $\times Post$ 2001	(0.009)	(0.021)	(0.014)
Secondary Education or Less $\times$ IHS (Num. of	0.00801	0.01653	0.00857
Forced Sterilizations Reported $\times Post$ 2001	(0.006)	(0.012)	(0.010)
Signal Strength $\times$ IHS (Num. of Forced	-0.00232	0.00646	0.00161
Sterilizations Reported $\times Post~2001$	(0.005)	(0.012)	(0.010)
Support for Fujimori $\times$ IHS (Num. of Forced	-0.00186	-0.03912	-0.02518
Sterilizations Reported $\times Post$ 2001	(0.008)	(0.018)	(0.015)
Mean Dep. Var.	0.544	0.317	0.119
Observations	201079	94341	100204
Year F.E.	Yes	Yes	Yes
Municipality F.E.	Yes	Yes	Yes
ProvinceXTime	Yes	Yes	Yes

Notes: See the note of Table 1 for the definition of the dependent variables. All regressions include all respective double interactions and the individual variables (see Equation in the footnote of Table 4.). Only the triple interactions and the DiD coefficient are shown for exposition purposes. See footnote 38 in the main text for details on the construction of the signal strength variable. Standard errors clustered at the municipality level are included in parentheses. Sources: DHS waves 1991-2017, REVIESFO, and the Ministry of Transportation and Communications (MTC).

Our results show that Quechua speakers, women in rural localities, and less educated women in affected municipalities are equally likely to respond to the disclosure of information about the abuses of the campaign as the average women in our sample in their usage of contraceptive methods or the usage of maternal health services. Similarly, their children show comparable health status as those of Spanish-speaking women, those in urban areas, and highly educated women. In fact, the triple interaction terms are very close to zero, demonstrating that social learning through identification cannot explain our results. <sup>39,40</sup> Municipalities with better radio signal intensity are also discarded as the main drivers of the result. While surprising, this result may reflect the fact that the information about the alleged human rights violations spread through different mechanisms, including newspapers and public discussions.

Finally, the one interaction coefficient that survives the horse race is the one with baseline support for Fujimori's party. Not only does the interaction maintain its statistical significance (except in the case of contraceptive usage), but the magnitude of the estimates is also barely reduced, supporting our interpretation that the mechanism explaining our results is the disappointment among Fujimori's political supporters.<sup>41</sup>

## C. Forced Sterilizations and Trust in Institutions

Usage of public health services and child health significantly decreased in municipalities where the alleged medical malpractices took place during the AQV campaign, after the fall of the Fujimori government, when information about these malpractices started to be publicly discussed. We argue that learning about these abuses undermined trust in government institutions, which in turn caused a reduction in healthcare utilization and worsened child health.

<sup>&</sup>lt;sup>39</sup>In the interest of transparency, Online Appendix Table A.14 shows the results of regressions where we include the triple interactions in the main specification independently. Given the high correlation between these variables, these results are hard to interpret independently.

<sup>&</sup>lt;sup>40</sup>While we do not have a specific explanation for why the hypothesis of learning through social identification does not find support in the data, it is important to recognize that while ethnic and geographic inequalities and grievances are quite present in modern-day Peru, the political support base for many national parties is cross-cutting. For example, the vote share obtained by Fujimori's party in the 1998 elections was 27.2% (28.8%) in districts in the top (bottom) quartile of concentration of Quechua speakers. Similarly, the vote share in rural (urban areas was 27.7% (27.2%). This is not unlike other countries in the region, for example, the support for President Lula (Brazil), President Petro (Colombia), or President Lopez Obrador (Mexico), is similar across ethnic lines and across the geography. This implies that disappointed voters may be present throughout the population distribution, which is exactly what we find.

<sup>&</sup>lt;sup>41</sup>It is important to note that the samples we are considering here – women of child-bearing age and women with children – could be exactly the individuals most likely to identify with the victims directly. However, even *within* this social group, the effects are only relevant for women living in municipalities where political support for Fujimori's party was high.

To test this hypothesis, we obtained data on trust in public institutions and government offices from the Latinobarometro survey, which was collected yearly between 1996 and 2018. We use questions reflecting trust in institutions directly involved in either the implementation of the campaign or its investigation or on individuals in key government posts. As a placebo check, we also use questions related to trust in institutions that were unrelated to the implementation of the campaign. The results are shown in Table 6. Citizens in municipalities where the intensity of the campaign was higher show higher levels of mistrust in the government, in the public administration, and in the judiciary after 2001 (Panel A, columns 1-3). Column (4) shows an index aggregating the three measures of mistrust towards institutions involved in the implementation of the campaign or its investigation. Overall mistrust towards these institutions goes up in affected areas. Instead, mistrust in specific individuals in charge of the institutions, like the President, Congress or political parties (Panel A, columns 5-7) remains unchanged in localities with a higher vs. lower or null incidence of forced sterilizations (column 8 presents the results for an index summarizing mistrust towards current government actors.) The same is true for trust in institutions that were not related to the implementation of the AQV campaign, as the church, the police, or the armed forces (columns 1-3 in Panel B), which we take as a placebo exercise. Column (4) in Panel B shows the results using an index aggregating all placebo institutions, where we again see no relationship with campaign intensity. Finally, we also do not observe any significant effects on generalized mistrust (column 5 in Panel B).

The results show that the increased mistrust is directed at government institutions, rather than specific authorities or political parties in charge of the administration of these institutions. This explains why we see that the reduced usage of public health services and the consequent worsening of child health status persist even 17 years after the disclosure of information about the alleged atrocities committed during the AQV campaign, a period in which multiple authorities from different political parties were in charge of these institutions. This backlash is consistent with the idea that the implementation of public policies through means that go beyond what is acceptable in a democratic society can undermine the legitimacy and trust in public sector institutions, leading to lower demand for public services.

Table 6: Forced Sterilizations and Trust in Institutions (Latinobarometro)

	(1)	(2)	(3)	(4)	(5)	(6)	(7)	(8)
	Panel A: Forced Sterilizations and Trust in Political Institutions  Mistrust in:							
	Govern- ment	Public Admin- istra- tion	Judiciary	Involved Institu- tions (Index)	President	Congress	Political Parties	Current Govern- ment Actors (Index)
IHS (Num. Forced Sterilizations Reported) $\times Post$ 2001	0.025 $(0.014)$	0.045 (0.014)	0.030 (0.017)	0.064 (0.036)	0.019 (0.017)	0.015 (0.017)	0.018 (0.017)	0.039 (0.030)
Mean Dep. Var. Observations Adj. R-squared	0.384 $17581$ $0.092$	0.306 8825 0.060	0.441 $21323$ $0.034$	0.256 $21323$ $0.034$	0.400 10986 0.133	0.435 $21345$ $0.041$	0.473 $21304$ $0.037$	0.208 $21638$ $0.065$
	(1)	(2)	(3)	(4)	(5)			
	Pa	nel B: Fo	rced Steri	lizations	and Trust	in Other	Instituti	ons
		Mistr	ust in:		Generalize	ed		
	Church	Police	Armed Forces	Not Involved Institutions (Index)	Mistrust			
IHS (Num. Forced Sterilizations Reported)×Post 2001	-0.004 (0.005)	-0.000 (0.012)	0.009 (0.014)	-0.000 (0.021)	0.011 (0.009)			
Mean Dep. Var.	0.095	0.307	0.221	0.165	0.846			
Observations	21573	21528	21474	21784	20892			
Adj. R-squared	0.017	0.023	0.043	0.032	0.020			
Individual charac.	Yes	Yes	Yes	Yes	Yes	Yes	Yes	Yes
Year F.E.	Yes	Yes	Yes	Yes	Yes	Yes	Yes	Yes
Municipality F.E.	Yes	Yes	Yes	Yes	Yes	Yes	Yes	Yes

**Notes:** Dep. variables equal to 1 if the individual reports having mistrust in the institution, and 0 otherwise. Individual characteristics: gender, educational level, household assets (computer and phone), socioeconomic perception. Standard errors clustered at the municipality level in parentheses. Sources: Latinobarometro (1996-2018) & REVIESFO.

## VI. Conclusions

Trust in the government and public institutions is a key determinant of the demand for public services. In turn, the approach in which public policies are executed and communicated to citizens influences trust in institutions and the legitimacy of the state.

We study how failures in policy making shape citizen trust by examining the effects of the disclosure of information on alleged human rights violations committed during the execution of a large-scale family planning campaign in the 1990s in Perú. The central government initiated this campaign to reduce fertility and poverty rates. Thousands of women were allegedly forced or pressured into undergoing tubal ligations (sterilizations) or given insufficient information or time to consider its consequences. After the implementing regime left power, several accounts documented the existence of ambitious sterilization quotas, which put significant pressure on health workers to perform a large number of sterilizations. Many women suffered from procedure-related health complications, some of which resulted in death. The sterilization campaign permanently infringed the reproductive rights of thousands of women who were unfamiliar with the irreversible nature of tubal ligations. Importantly, widespread information about the human rights violations alleged to have occurred during the campaign was not available until a new democratically elected government took office in 2001.

We find that the disclosure of the alleged abuses of the sterilization campaign caused a long-lasting reduction in the utilization of contraceptive methods, the usage of prenatal and birth delivery services, and more generally, public health services, ultimately leading to worsened child health. Our results are entirely driven by affected municipalities where the support for the government responsible for the sterilizations campaign was stronger at baseline. This suggests that the main mechanism driving the results is the disappointment of political supporters of the regime who discounted the merits achieved by the government in the provision of public services and instead punished it for the abuses that occurred in the implementation of a specific policy. In a democracy, these political supporters constitute the main building block of the government's legitimacy, our results thus show a novel political economy mechanism through which a specific government's actions can undermine the legitimacy of state institutions.

Our results highlight how a government's strategy to achieve its policy objectives shapes citizen trust in institutions and their long-lasting effects on demand for public services. We observe that the effects prevail up to 17 years after the disclosure of information about the alleged human rights violations. This means that citizens who lose trust in a given administration are unlikely to regain confidence in public institutions after that administration leaves

office, which translates into a permanent decrease in the demand for public services. These results show the risks of top-down policy making, which, in the absence of proper accountability mechanisms (as is the case in authoritarian regimes), can place those in charge of executing the policies on the brink of breaking the law.

Understanding the drivers of mistrust and under-utilization of public goods is crucial to improving the design of public policy interventions. Furthermore, our results have important implications for how public policies are communicated to citizens. Transparency and accountability could play an important role in fostering trust in institutions and enhancing the demand for public services. A question that is left for future research is how governments can regain citizen trust.

## References

- Acemoglu, Daron, Ali Cheema, Asim I Khwaja, and James A Robinson. 2020. "Trust in state and nonstate actors: Evidence from dispute resolution in Pakistan." *Journal of Political Economy* 128 (8):3090–3147.
- Alsan, Marcella and Marianne Wanamaker. 2018. "Tuskegee and the health of black men." The Quarterly Journal of Economics 133 (1):407–455.
- Aramburú, Carlos. 2002. "Politics and Reproductive Health: A Dangerous Connection." CI-CRED Interregional Seminar on Reproductive Health, Unmet Needs and Poverty Bangkok, November 2002.
- Archibong, Belinda and Francis Annan. 2021. "We Are Not Guinea Pigs': The Effects of Negative News on Vaccine Compliance." Available at SSRN 3765793.
- Battaglia, Marianna and Nina Pallarés. 2020. "Family Planning and Child Health Care: Effect of the Peruvian Programa de Salud Reproductiva y Planificación Familiar, 1996–2000." Population and Development Review 46 (1):33–64.
- Bellemare, Marc F and Casey J Wichman. 2020. "Elasticities and the inverse hyperbolic sine transformation." Oxford Bulletin of Economics and Statistics 82 (1):50–61.
- Besley, Timothy and Torsten Persson. 2011. Pillars of prosperity. Princeton University Press.
- Burneo, José A. 2008. "Esterilización Forzada en Perú: Delito de Lesa Humanidad." Estudio para la Defensa de los Derechos de la Mujer.
- Byker, Tanya and Italo A Gutierrez. 2021. "Estimating the Impact of Sterilization under a Government Campaign Using Contaminated Treatment Data." *Economic Development and Cultural Change* 70 (1):159–202.
- Christensen, Darin, Oeindrila Dube, Johannes Haushofer, Bilal Siddiqi, and Maarten Voors. 2021. "Building resilient health systems: experimental evidence from Sierra Leone and the 2014 Ebola outbreak." *The Quarterly Journal of Economics* 136 (2):1145–1198.
- CLADEM. 1999. "Nada personal: Reporte de Derechos Humanos sobre la aplicación de la anticoncepción quirúrgica en el Perú 1996-1998.".
- Congreso de la República del Perú. 2002. "Informe Final sobre la aplicación Anticoncepción Quirúrgica Voluntaria (AQV) en los años 1990-2000.".

- da Costa Leite, I., N. Gupta, and R. do Nascimento Rodrigues. 2004. "Female sterilization in Latin America: cross-national perspectives." *Journal of Biosocial Science* 36 (6):683–98.
- Defensoría del Pueblo, Perú. 1998. "Anticoncepción Quirúrgica Voluntaria I." Series de Informes Defensoriales (N. 7).
- ———. 1999. "La aplicación de la anticoncepción quirúrgica y los derechos reproductivos II." Series de Informes Defensoriales (N. 27).
- ———. 2002. "La aplicación de la anticoncepción quirúrgica y los derechos reproductivos III." Series de Informes Defensoriales (N. 69).
- Della Vigna, Stefano, Ruben Enikolopov, Vera Mironova, Maria Petrova, and Ekaterina Zhuravskaya. 2014. "Cross-border media and nationalism: Evidence from Serbian radio in Croatia." American Economic Journal: Applied Economics 6 (3):103–32.
- DHS, The Demographic and Health Surveys Program. 2018. "Demographic and Health Surveys DHS 1991-1992." https://www.dhsprogram.com/data/available-datasets.cfm?ctryid=33 Accessed online in 2018.
- Dupas, Pascaline and Edward Miguel. 2017. "Impacts and determinants of health levels in low-income countries." In *Handbook of Economic Field Experiments*, vol. 2. Elsevier, 3–93.
- Durante, Ruben, Paolo Pinotti, and Andrea Tesei. 2019. "The political legacy of entertainment tv." American Economic Review 109 (7):2497–2530.
- Elliot, L. 2017. "Victims of Violence: The Forced Sterilisation of Women and Girls with Disabilities in Australia." *Laws* 6 (8).
- FACTIVA. 2021. "FACTIVA Global News Monitoring." https://www.dowjones.com/professional/factiva/ Accessed (with suscription) in 2021.
- Fair, C Christine, Patrick M Kuhn, Neil Malhotra, and Jacob N Shapiro. 2017. "Natural Disasters and Political Engagement: Evidence from the 2010–11 Pakistani Floods." *Quarterly Journal of Political Science* 12:99–141.
- Ferraz, Claudio and Frederico Finan. 2008. "Exposing corrupt politicians: the effects of Brazil's publicly released audits on electoral outcomes." The Quarterly Journal of Economics 123 (2):703–745.

- Friedline, Terri, Rainier D. Masa, and Gina A.N. Chowa. 2015. "Transforming Wealth: Using the Inverse Hyperbolic Sine (IHS) and splines to Predict Youth's Math Achievement." Social Science Research 49:264 287.
- González, M.Á.G. 2006. Perú, autoritarismo y democracia: sobre las dificultades de la consolidación de la democracia en la América andina: el Perú de Fujimori. Compañía Española de Reprografía y Servicios.
- Gonzalez-Torres, Ada and Elena Esposito. 2022. "Epidemics and Conflict: Evidence from the Ebola outbreak in Western Africa." Working Paper .
- Hufford, George A. 2002. "The its irregular terrain model, version 1.2. 2 the algorithm."

  Institute for Telecommunication Sciences, National Telecommunications and Information

  Administration, US Department of Commerce. http://flattop. its. bldrdoc. gov/itm. html.
- INEI. 1992. "Encuesta Demográfica y de Salud Familiar 1991/1992." Instituto Nacional de Estadística e Informática (INEI) .
- ——. 2002. "Tendencias, Niveles y Estructura de la Mortalidad Materna en el Perú 1992-2000." *Instituto Nacional de Estadística e Informática (INEI)* .
- INEI, Instituto Nacional de Estadística Informática. 2018. "Ene cuesta Demográfica de Salud Familiar **ENDES** 1996-2017." https://www.qob.pe/institucion/inei/tema/encuestas-y-registros Accessed 2018.
- ——. 2019. "Censo de Población y Vivienda 1993." https://www.gob.pe/institucion/inei/tema/censos Accessed online in 2019.
- ——. 2020a. "Censo de Población y Vivienda 2007." https://www.gob.pe/institucion/inei/tema/censos Accessed online in 2020.
- ——. 2020b. "Mapas e Información Cartográfica." https://proyectos.inei.gob.pe/microdatos/ Accessed online in 2020.
- JNE, Jurado Nacional de Elecciones. 2018. "Información de resultados electorales." https://infogob.jne.gob.pe/ Accessed online in 2018.
- Johnson, NL. 1949. "Systems of Frequency Curves Generated by Methods of Translation." Biometrika 36 (Pt. 1-2):149–176.

- Kendall, T. and C. Albert. 2015. "Experiences of coercion to sterilize and forced sterilization among women living with HIV in Latin America." Journal of the International AIDS Society (18).
- Khemani, Stuti. 2019. "What is state capacity?" World Bank Policy Research Working Paper (8734).
- Larreguy, Horacio, John Marshall, and James M Snyder Jr. 2020. "Publicising malfeasance: when the local media structure facilitates electoral accountability in Mexico." *The Economic Journal* 130 (631):2291–2327.
- Latinobarometer. 2019. "Latinobarometer." https://www.latinobarometro.org/lat.jsp Accessed online in 2019.
- Levitsky, S. and L. Way. 2002. "The Rise of Competitive Authoritarianism." *Journal of Democracy* 13 (2):51–65.
- Levitsky, S. and D. Ziblatt. 2018. "How Democracies Die." Broadway Books New York.
- Lowes, Sara and Eduardo Montero. 2021. "The Legacy of Colonial Medicine in Central Africa." *American Economic Review* 111 (4):1284–1314.
- Martinez-Bravo, Monica and Andreas Stegmann. 2022. "In vaccines we trust? The effects of the CIA's vaccine ruse on immunization in Pakistan." *Journal of the European Economic Association* 20 (1):150–186.
- Mcmillan, John and Pablo Zoido. 2004. "How to Subvert Democracy: Montesinos in Peru." Journal of Economic Perspectives 18 (4):69–92.
- MINJUS, Ministerio de Justicia. 2019. "Registro de Víctimas de Esterilizaciones Forzadas (REVIESFO)." Dirección General de Defensa Pública y Acceso a la Justicia Access granted upon request based on Freedom of Information Act, October 2019.
- MINSA, Ministerio de Salud. 1996. "Programa de Salud Reproductiva y Planificación Familiar 1996-2000." Dirección General de Salud de Personas.
- 2020. "Carta del ministro Marino Costa Bauer al presidente Alberto Fujimori con fecha 6 de agosto de 1997." Oficina de Transparencia y Anticorrupción .
- ——. 2022a. "Health Census 1996." *https://www.gob.pe/minsa/* Access granted upon request based on Freedom of Information Act, September 2022.

- ——. 2022b. "Health Centers and medical personnel." https://www.gob.pe/minsa/ Access granted upon request based on Freedom of Information Act, September 2022.
- MTC, Ministerio de Transportes y Comunicaciones. 2021. "Radio signal and radio stations." https://www.gob.pe/mtc Access granted upon request based on Freedom of Information Act, March 2021.
- Olken, Benjamin A. 2009. "Do television and radio destroy social capital? Evidence from Indonesian villages." *American Economic Journal: Applied Economics* 1 (4):1–33.
- Pasquini, Giancarlo and Emily Saks. 2022. "Partisan differences are common in the lessons Americans take away from COVID-19.".
- Pegoraro, L. 2015. "Second-rate victims: The forced sterilization of Indigenous peoples in the USA and Canada." Settler Colonial Studies 5 (2):161–173.
- Pelras, Charlotte and Andréa Renk. 2023. "When sterilizations lower immunizations: The Emergency experience in India (1975–77)." World Development 170:106321.
- Roth, Jonathan, Pedro HC Sant Anna, Alyssa Bilinski, and John Poe. 2023. "Whatâs trending in difference-in-differences? A synthesis of the recent econometrics literature." *Journal of Econometrics*.
- Saad, Lydia. 2022. "More in US Vaccinated After Delta Surge, FDA Decision. 2021."
- Sánchez, Flor. 2001. "Perú: Festival de ligaduras." *BBC, Mundo, Latinoamérica*, September 2001.
- Seeman, M. 2007. "Sterilization of Mentally III During the Years of World War II in Finland." International Journal of Mental Health 36 (1):58–66.
- Sur, Pramod. 2023. "Understanding Vaccine Hesitancy: Empirical Evidence from India." Working Paper (February).
- Tamayo, Giulia. 1998. "Silencio y complicidad." Reporte de derechos humanos sobre violencia contra las mujeres en los servicios públicos de salud en el Perú. Lima: Cladem.
- Tanaka, Martin. 1999. "Los Partidos Políticos en el Perú: 1992-1999." Documentos de Trabajo IEP N.108.
- United Nations, Inter-agency Group for Child Mortality Estimation. 2020. "Child Mortality in Peru in 1990.", Retrieved from https://childmortality.org/data/Peru on March 21st 2021.

- United Nations, New York. 1984. "Recent Levels and Trends of Contraceptive Use as Assessed in 1983." Department of International Economic and Social Affairs.
- Vargas León, Carlos. 2002. "Las Organizaciones políticas en las elecciones municipales de 1998 y 2022: un análisis comparativo." Documentos de Trabajo ONPE N. 5.
- World Health Organization, Geneve. 1992. "Female Sterilization: A Guide to Provision of Services." Family Planning and Human Reproduction.
- Zampas, C. and A. Lamackova. 2011. "Forced and coerced sterlization of women in Europe." International Journal of Gynecology and Obstetrics 114 (2011):163–166.
- Zauzich, M. 2000. "Perú: "Política de población" y derechos humanos: Campañas de esterilización 1996-1998.".